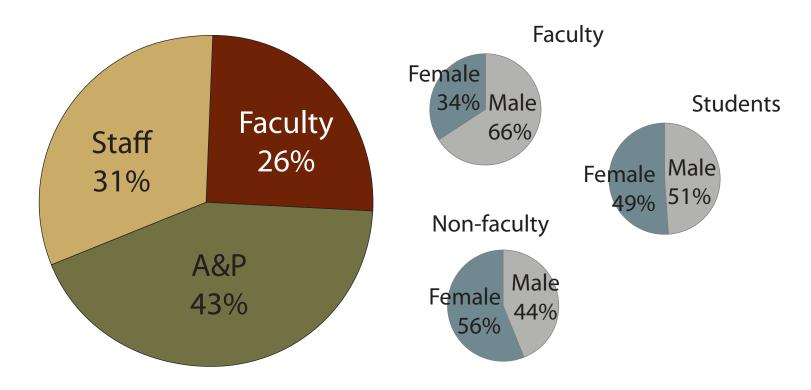
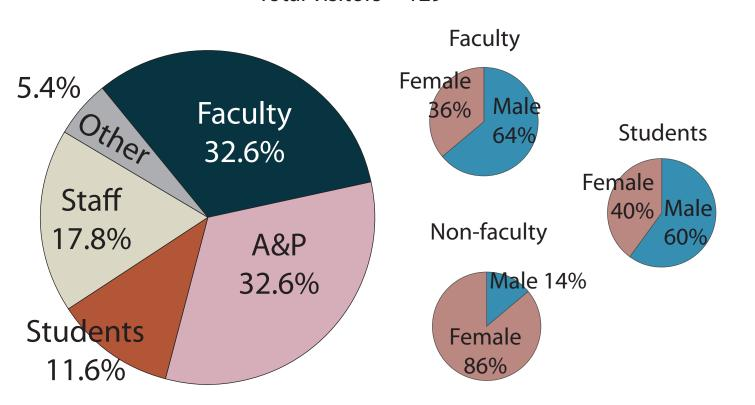
2011–2012 Ombuds Report: Executive Summary

1. Total Estimated Employees (excluding TES): ~ 4610



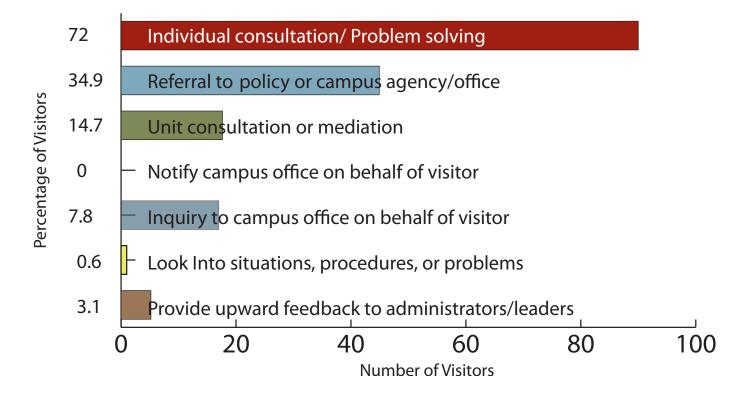
2. Ombuds Office Visitors by Gender & Visitor Classification Total visitors = 129



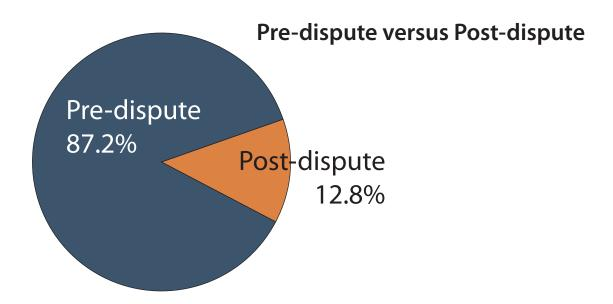
2011–2012 Ombuds Report: Executive Summary

3. Ombudsperson Actions in Response to 129 visitors.

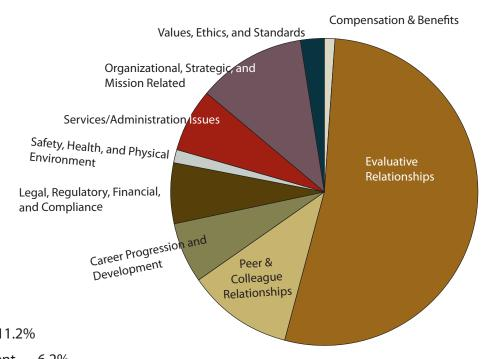
(multiple actions may be taken with any given visitor)



2011–2012 Ombuds Report: Executive Summary



4. Total Issues Raised by Visitors — IOA Categories N = 656 issues raised by 129 visitors (mean = 5.1 issues per visitor)



IOA Issues Category

Compensation & Benefits — 1.2%

Evaluative Relationships — 53%

Peer & Colleague Relationships — 11.2%

Career Progression and Development — 6.2%

Legal, Regulatory, Financial, and Compliance — 6.5%

Safety, Health, and Physical Environment — 1.4%

Services/Administration Issues — 6.8%

Organizational, Strategic, and Mission Related — 11.3%

Values, Ethics, and Standards — 2.3%